SECTION 13



# INDOOR/OUTDOOR USA Locking Professional String Kit

**Generator and Construction Applicaions** 

**Extension Cords** 

**Power Adapters** 

**Pigtail Cords** 

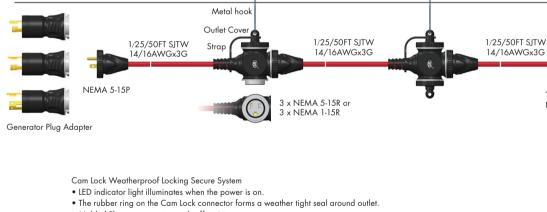
Y Adapter Cords

**LED Working Light** 


String Light Kit

# **Locking Professional Extension Cord (Multi-outlet cord)**





- Molded Plug an connectro seals off moisture.
- Caps protect outlets when not in use.
- Cam Lock plug locks into other Cam Lock cords.
- Plug in three devices with multi-outlet connector.



2

# **Locking Generator Plug Adapter**

Locking Professional Power Adapter (5-20R Cam Lock connector)



NEMA 5-20R



NEMA 5-15P P/N: WS-187-3 Converts a 5-15 Plug to a 15/20A Cam Lock connector, heat-resistant.

Amps: 15 to 15/20A Volts: 125V



P/N: WS-190-2
Converts a 5-20 Plug to a 15/20A
Cam Lock connector, heat-resistant.

Amps: 20 to 15/20A Volts: 125V



NEMA L5-15P P/N: WS-191-2 Converts a L5-15 Plug to a 15/20A Cam Lock connector, heat-resistant. Amps: 15 to 15/20A

Volts: 125V

P/N: WS-194-2
Converts a L5-20 Plug to a 15/20A
Cam Lock connector, heat-resistant.
Amps: 20 to 15/20A

Volts: 125V

CAT. No.	CONDUCTOR	COLOR	PLUG/CONNECTOR
WS-187-3	3	BK	NEMA 5-15P to NEMA 5-20R
WS-190-2	3	BK	NEMA 5-20P to NEMA 5-20R
WS-191-2	3	BK	NEMA L5-15P to NEMA 5-20R
WS-194-2	3	BK	NEMA L5-20P to NEMA 5-20R
WS-114-2	3	BK	NEMA L5-30P to NEMA 5-20R




P/N: WS-114-2 Converts a L5-30 Plug to a 15/20A Cam Lock connector, heat-resistant. Amps: 30 to 15/20A

Volts: 125V



Easy Locking Sealing Collar Ring





#### **Locking Professional Extension Cord (14AWG TPE)**



Twist and Lock Secure System

- 25FT/50FT, Expandable
- Expand up to 100ft by Locking another set Together.

#### Cam Lock Weatherproof Locking Secure System

- LED indicator light illuminates when the power is on.
- The rubber ring on the Cam Lock connector forms a weather tight seal around outlet.
- Molded Plug an connectro seals off moisture.
- Caps protect outlets when not in use.
- Cam Lock plug locks into other Cam Lock cords.
- Plug in three devices with multi-outlet connector.





Packing	show
---------	------

CAT. No.	CORD LENGTH	GAUGE COND.	WIRE TYPE	CABLE COLOR	PLUG/OUTLETS
WC 001 16 116 11	25FT	14/3	SJTW (TPE)	Yellow	NEMA 5-15P/NEMA 5-15R x 3
WS-001-16+116-11	50FT	14/3	SJTW (TPE)	Yellow	NEMA 5-15P/NEMA 5-15R x 3
WE 004 11 : 100 C	25FT	14/2	SJTW (TPE)	Yellow	NEMA 1-15P/NEMA 1-15R x 3
WS-004-11+109-G	50FT	14/2	SJTW (TPE)	Yellow	NEMA 1-15P/NEMA 1-15R x 3

#### Locking Professional Extension Cord (16AWG)



• Expand up to 100ft by Locking another set Together.

Cam Lock Weatherproof Locking Secure System

- LED indicator light illuminates when the power is on.
- The rubber ring on the Cam Lock connector forms a weather tight seal around outlet.
- Molded Plug an connectro seals off moisture.
- Cam Lock plug locks into other Cam Lock cords.
- Plug in three devices with multi-outlet connector.



CAT. No.	CORD LENGTH	GAUGE COND.	WIRE TYPE	CABLE COLOR	PLUG/OUTLETS
WC 001 16 - 116 11	25FT	16/3	SJTW	Blue	NEMA 5-15P/NEMA 5-15R x 3
WS-001-16+116-11	50FT	16/3	SJTW	Blue	NEMA 5-15P/NEMA 5-15R x 3
WC 004 11 100 C	25FT	16/2	SJTW	Blue	NEMA 1-15P/NEMA 1-15R x 3
WS-004-11+109-G	50FT	16/2	SJTW	Blue	NEMA 1-15P/NEMA 1-15R x 3

#### **Locking Professional Extension Cord (1to1)**



Cam Lock Weatherproof Locking Secure System

- LED indicator light illuminates when the power is on.
- The rubber ring on the Cam Lock connector forms a weather tight seal around outlet.
- Molded Plug and connector seals environmentally sealed against humidity.
- Caps protect outlets when not in use.
- Cam Lock plug locks into other Cam Lock cords.



CAT. No.	CORD LENGTH	GAUGE COND.	WIRE TYPE	CABLE COLOR	PLUG/OUTLETS
WS-001-16+022-13	25FT	12/3	SJTW	Yellow	NEMA 5-15P/NEMA 5-15R
W3-001-10+022-13	50FT	12/3	SJTW	Yellow	NEMA 5-15P/NEMA 5-15R
WS-001-16+022-13	25FT	14/3	SJTW	Red	NEMA 5-15P/NEMA 5-15R
W3-001-10+022-13	50FT	14/3	SJTW	Red	NEMA 5-15P/NEMA 5-15R
WC 001 16 022 12	25FT	16/3	SJTW	Blue	NEMA 5-15P/NEMA 5-15R
WS-001-16+022-13	50FT	16/3	SJTW	Blue	NEMA 5-15P/NEMA 5-15R



## Locking Professional Pigtail Cords (Locking to Locking)

CAT. No.	CORD LENGTH	GAUGE COND.	WIRE TYPE	CABLE COLOR	PLUG/OUTLETS
WS-004-11+116-11	1FT	14/2	SJTW	Red	NEMA 1-15P/NEMA 5-15R x 3
WS-001-16+109-G	1FT	14/3	SJTW	Red	NEMA 5-15P/NEMA 1-15R x 3

Molded Cam Lock System 1 to 3 Tri-outlet adapter With cover, heat-resistant.

Approval: Plug, Connector, and SJTW: UL, C-UL Limited one year warranty





#### Cam Lock Weatherproof Locking System Pigtail adapter

CAT. No.	CORD LENGTH	GAUGE COND.	WIRE TYPE	CABLE COLOR	PLUG/OUTLETS
WS-001-16+116-11	1FT	12/3	STW	Yellow	NEMA 5-15P/NEMA 5-15R x 3
WS-001-16+022-9	1FT	12/3	STW	Yellow	NEMA 5-15P/NEMA 5-15R



P/N: WS-001-16+116-11

Cam Lock System 1 to 3 Tri-outlet adapter

 ${\sf NEMA~5-15P~3-Prong~Waterproof~plug~to~Tri-outlet~adapter,~with~cover,~heat-resistant.}$ 

Power indicator blue LED light.

Amps: 15A Volts: 125V Watts: 1,875W Length: 1FT.



P/N: WS-001-16+022-9

NEMA 5-15P Cam Lock Plug to NEMA 5-15R Push Lock Connector.

Amps: 15A Volts: 125V Watts: 1,875W Length: 1FT.

#### **Locking Professional Pigtail Cords (Locking Connector)**

CAT. No.	CORD LENGTH	GAUGE COND.	WIRE TYPE	CABLE COLOR	PLUG/OUTLETS
WS-001J-2+WS-022-13	1FT	12/3	STW	Yellow	NEMA TT-30P/NEMA 5-15R
WS-121+WS-022-13	1FT	12/3	STW	Yellow	NEMA L5-30P/NEMA 5-15R







NEMA TT-30P

NEMA 5-15R

P/N: WS-001J-2+WS-022-13

Converts a RV TT-30 Plug to a 15A Cam Lock connector, with cover, heat-resistant.

Power indicator blue LED light.

Amps: 30 to 15A Volts: 125V Watts: 3,750W Length: 1FT.







NEMA L5-30P

NEMA 5-15R

P/N: WS-121+WS-022-13

Converts a L5-30 Plug to a 15A Cam Lock connector, with cover, heat-resistant.

Power indicator blue LED light.

Amps: 30 to 15A Volts: 125V Watts: 3,750W Length: 1FT.

#### **GFCI Locking Professional Cord**

CAT. No.	CORD LENGTH	GAUGE COND.	WIRE TYPE	CABLE COLOR	PLUG/OUTLETS
WS-001- 16+GFCI+022-12	2.5FT	12/3	SJTW	Green	NEMA 5-15P/NEMA 5-15R

GFCI (ground fault circuit interrupter) extension cord,

GFCI or ground fault circuit interrupters provide personal protection from ground faults and open neutral conditions anywhere electrical equipment is used. Protection for the job site, plant floor or workshop. GFCI is UL listed and meets OSHA specifications. Made of 3-conductor, 12-gauge wire and with Polar/Solar jacket. The GFCI should always be placed nearest the power source, plug in the GFCI then the extension cord. This inline GFCI has a molded Tri-Source 3-way power block with outlet covers for unused outlets. This GFCI unit is rainproof, rated at 15-amp with test and reset buttons. Approval: Plug, SJTW: UL, C-UL

Limited one year warranty



#### Secure Locking Y Adapter Power Cord System

CAT. No.	CORD LENGTH	GAUGE COND.	WIRE TYPE	CABLE COLOR	PLUG/OUTLETS
WS-121+SR-040-2-21+022-13x2	3FT	10/3+14/3	STW	Yellow	NEMA L5-30P/NEMA 5-15R x 2
WS-122+SR-040-2-21+022-13x2	3FT	10/4+14/3	STW	Yellow	NEMA 14-50P/NEMA 5-15R x 2



P/N: WS-121+SR-040-2-21+022-13x2 Indoor/Outdoor Cam Lock Secure Power Cord System. Converts a L5-30 Plug to (2) 5-15 Receptacles, with cover, heat-resistant. Power indicator blue LED light. Amps: 30 to 15A Volts: 125V



P/N: WS-122+SR-040-2-21+022-13×2

Indoor/Outdoor Cam Lock Secure Power Cord System.

Converts a RV L14-30 Plug to (2) 5-15 Receptacles, with cover, heat-resistant.

Power indicator blue LED light.

Amps: 30A or 15A

Volts: 125/250V to 125V

Length: 3FT.





Length: 3FT.

#### Secure Locking Y Adapter Power Cord System

CAT. No.	CORD LENGTH	GAUGE COND.	WIRE TYPE	CABLE COLOR	PLUG/OUTLETS
WS-011J-2+SR-040-2-21+022-13x2	3FT	10/3+14/3	STW	Yellow	NEMA TT-30P/NEMA 5-15R x 2
WS-001K-7+SR-040-2-21+113+022-13	3FT	10/4+14/3	STW	Yellow	NEMA 14-50P/NEMA L5-30R + 5-15R



P/N: WS-011J-2+SR-040-2-21+022-13x2 Indoor/Outdoor Cam Lock Secure Power Cord System. Converts a RV TT-30P Plug to (2) 5-15 Receptacles, with cover, heat-resistant. Power indicator blue LED light.

Amps: 30 to 15A Volts: 125V Length: 3FT.



NEMA 14-50P

NEMA 5-15R+NEMA L5-30R

P/N: WS-001K-7+SR-040-2-21+113+022-13
Indoor/Outdoor Cam Lock Secure Power Cord System.
Converts a RV 14-50 Plug to L5-30 and 5-15 Receptacle, with covern resistant.

Power indicator blue LED light. Amps: 50 to 30A or 15A Volts: 125/250V to 125V

Length: 3FT.





#### Locking Professional 7W LED Working Light (Locking Plug)

CAT. No.	CORD LENGTH	GAUGE COND.	WIRE TYPE	CABLE COLOR	PLUG/OUTLETS
WS-001-16+355+BB70710CA	15FT	16/3	SJTW	Yellow	NEMA 5-15P/NEMA 5-15R+NEMA 1-15R
WS-004B-11+355-1+BB70710CA	15FT	16/2	SJTW	Yellow	NEMA 1-15P/*





P/N: WS-001-16+355+BB70710CA

Indoor/Outdoor Cam Lock Secure 7W LED Working Light. Rate: AC Outlet 125V 13A, Lampholder 125V 5A, 660W.

Length: 15FT.

With on/off Switch, NEMA 5-15R+NEMA 5-15R receptacles.
Great for use with Job site, Home & Garden, RV/Camping and more.

P/N: WS-004B-11+355-1+BB70710CA

Indoor/Outdoor Cam Lock Secure 7W LED Working Light.

Rate: Lampholder 125V 5A, 660W.

Length: 15FT.

With on/off Switch.

Great for use with Job site, Home & Garden, RV/Camping and more.

### Locking Professional 7W LED Working Light (Locking Plug)

CAT. No.	CASE COLOR	PLUG
WS-243+BB70710CA	Yellow	NEMA 5-15P













# Locking Professional String Kit, Safe and Reliable